
PATRIOT 40/50 LOW PRO





PATRIOT 40/50 LOW PRO



MACHINE SPECIFICATIONS

OUND PRESSURE (OPEN CAB): 40':	': 5.5 PSI	50': 5.6 PSI
, , , , , , , , , , , , , , , , , , , ,	': 5.5 PSI	50': 5 6 PSI
OUND PRESSURE (CLOSED CAB): 40'-		00.0.01
		50': 5.8 PSI
IGHT: 40' -	' - 17,780 LBS.	50' - 18,600 LBS.
ERATOR PLATFORM: UPP	UPPER RIDING COMMAND CONSOLE	
NGTH: 40' -	′ – 16′5″ L	50' - 21' 6" L
IGHT: 9' 1"	1" OVERALL	
OTH: 77"	n	
ACKS: RUB	JBBER	
T ALARM: DIGI	DIGITAL AND AUDIBLE FRONT TO BACK / SIDE TO SIDE	
GINE: 76 F	76 HP KUBOTA TURBO	
EL CAPACITY: 10 G	10 GALLON	
DRAULIC OIL CAPACITY: 25 G	25 GALLON	
MP: 15 G	15 GPM GEAR PUMP	
ERATING PSI: 3,00	3,000 PSI	
NTROLS: FUL	FULL PRESSURE UPPER	
NCH: 6,00	6,000 LBS.	
GER DRIVE: 2 SF	2 SPEED 5,800/10,500 FT. LBS. OF TORQUE	
GER STORAGE: AUT	AUTOMATIC ON MAIN BOOM	
GER: 18"	18" BULLET TOOTH	
TATION: CON	CONTINUOUS	
PRK ZONE: UNL	UNLIMITED	
D MOUNT TRANSFORMER DECK:	INTEGRATED / 3,000 LBS.	
TRIGGER SPREAD: FRO	FRONT 8'1" REAR 14'7" FRONT TO REAR 15'5"	
EAVE HEIGHT: 41' /	41' / 51'	
PRKING HEIGHT: 45' /	45' / 55'	
E REACH: 35' /	35' / 45'	
GGING RADIUS: 22'/	22'/ 30'	
OM ASSEMBLY: 3 SE	3 SECTION INSULATED ALL HYDRAULIC EXTENSION	
T CYLINDER: 6" B	6" BORE LIFT CYLINDER	
TING CAPACITY: 6,00	6,000 LBS.	
OM ANGLES: -5 D	-5 DEGREES / +75 DEGREES	
SULATION: 46K	46KV CATEGORY C PER ANSI 92.2	
TRIGGERS: A-FF	FRAME FRONT / RADIA	AL REAR

MACHINE SPECIFICATIONS (CONTINUED)

OUTRIGGER SAFETY:	OUTRIGGER INTERLOCK SYSTEM
OUTRIGGER ALARMS:	AUDIBLE ALARMS ON OUTRIGGERS
AUXILIARY POWER:	HYDRAULIC TOOL CIRCUIT AT GROUND
WORK LIGHTS:	LED ON OPERATOR PLATFORM
GROUNDING LUG:	STAINLESS LUG ON DECK

OPTIONS

OPEN OR ENCLOSED CABIN ON CARRIER

HYDRAULIC POLE GUIDE (MANUAL TILT)

HYDRAULIC POLE GUIDE (HYDRAULIC TILT)

SINGLE SIDED POLE CARRIERS (2)

TRANSFORMER / MATERIAL HANDLING JIB

SINGLE MAN BUCKET (350 LB. CAPACITY)

ELECTRIC RECOVERY WINCH

HYDRAULIC RECOVERY WINCH

HYDRAULIC HOSE REEL FOR TOOLS @ GROUND

SKID PLATE & REINFORCEMENT

HYDRAULIC BLADE

DUAL BUCKET (300 LB. CAPACITY) (HYDRAULIC OVERLOAD PROTECTION REQUIRED)

750 LB. CAN HANDLER w/ SHORT JIB

SINGLE BUCKET ARM (NEEDED IF PURCHASING DUAL BUCKET & CAN HANDLER)

H.O.P. HYDRAULIC OVERLOAD PROTECTION SYSTEM

RADIO REMOTE CONTROLS BELTPACK (Includes Start/Stop)

AUDIBLE ALARM FOR H.O.P.

EMERGENCY LOWERING

HIGH / LOW TWO SPEED THROTTLE

12 V OUTLET (cigarette lighter) At Upper Command Console

1250 WATT 12 VOLT POWER INVERTER

SINGLE PHASE LIFT ARM

BOOM OVERSTOW SWITCH

TOOL OUTLETS @ BOOM

ENGINE BLOCK HEATER

KELLY BAR EXTENSION

PERMANENT BUCKET STORAGE ON DECK

4 THERMOPLASTIC MOBILE MATS 2' x 8' LONG

STORAGE BRACKET FOR GROUND MATS ON TRAILER

SCREW ANCHOR ASSEMBLY

BRACKET FOR SCREW ANCHOR

PINTLE EYE EXTENSION ON TRAILER & EXTENDED SAFETY CHAINS

SPARE TRAILER TIRE

BRACKET FOR SPARE TIRE STORAGE ON TRAILER

ELECTRIC TONGUE JACK

SOLAR BATTERY CHARGER ON TRAILER

EXTRA SET OF WORK LIGHTS (2)

EXTRA SET OF MACHINE MANUALS

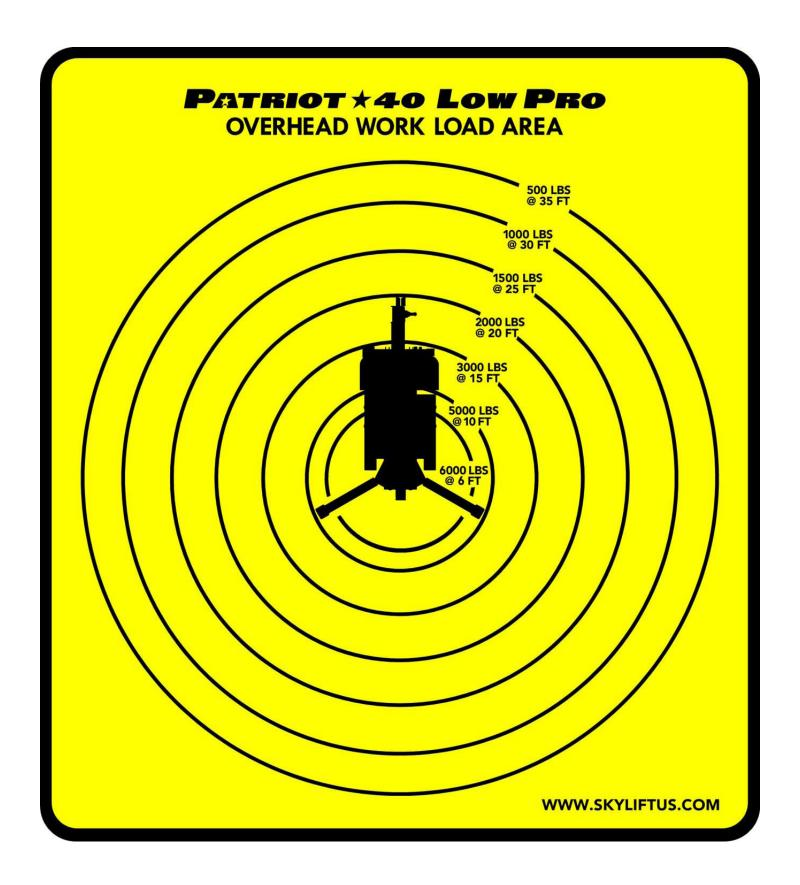
EXTRA SET OF PINS FOR ENTIRE UNIT

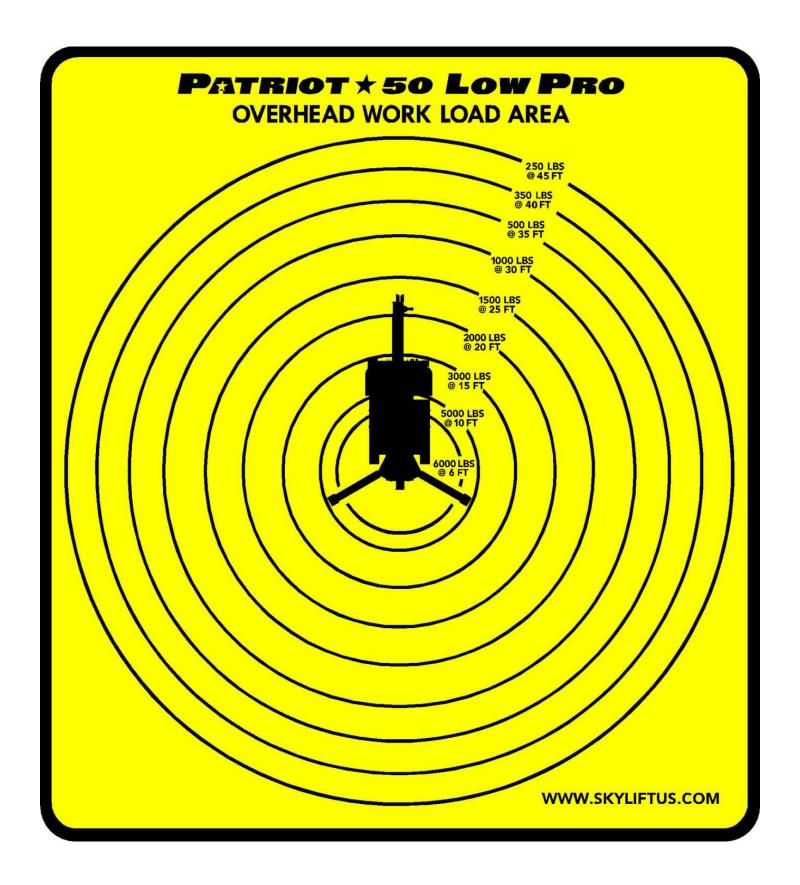
SET OF (4) WOODEN 19.25 x 19.25 x 1-7/8" OUTRIGGER PADS

SET OF (4) PLASTIC 18 x 18 x 1.5" OUTRIGGER PADS

RECOMMENDED TRAILERS: 23' / 25,900 LB. G.V.W.R. Tri-Axle Utility Trailer

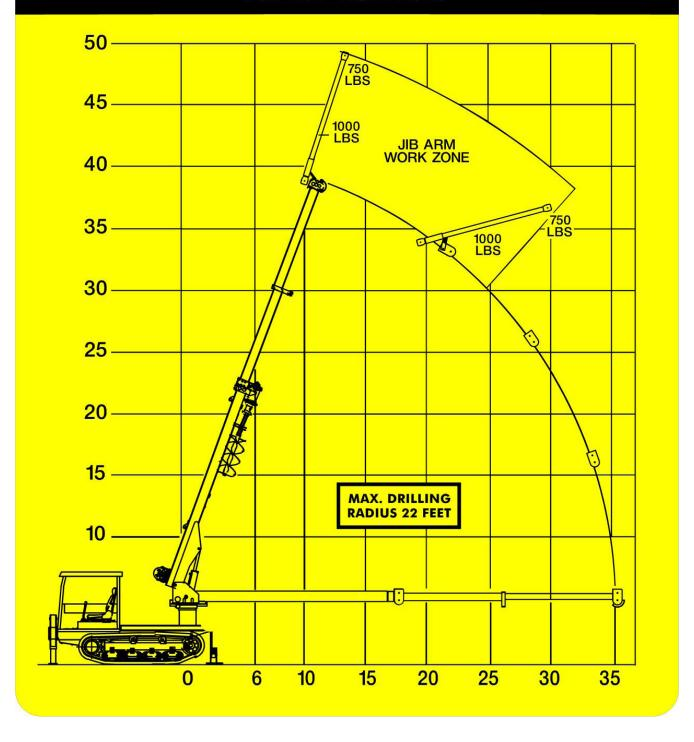
23' / 25,900 LB. G.V.W.R. Tandem Axle Utility Trailer

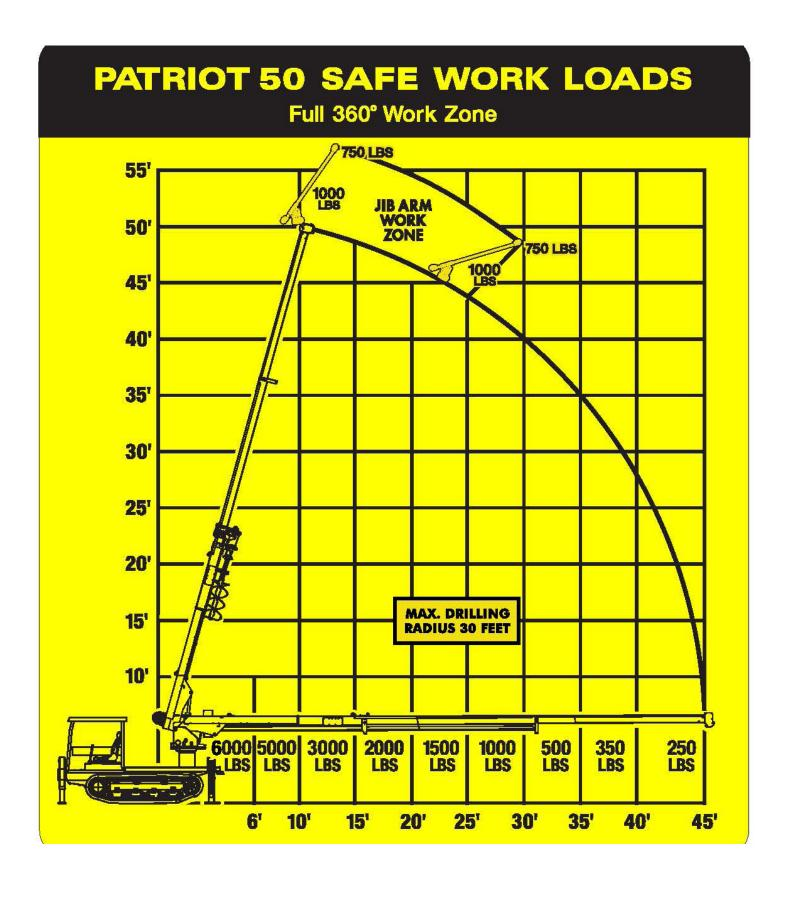




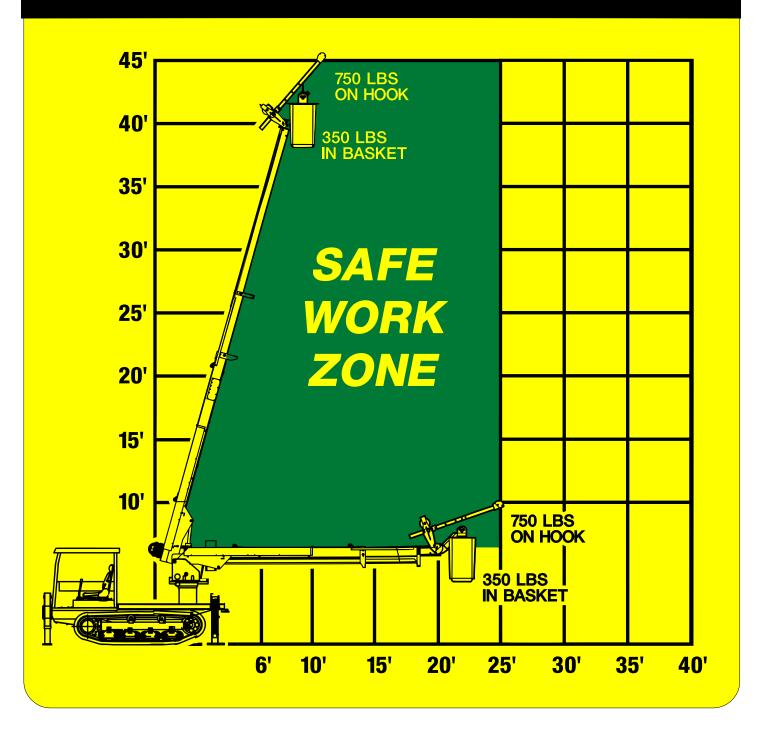
PATRIOT 40 SAFE WORK LOADS

Full 360° Work Zone





PATRIOT 40 CAN HANDLER SAFE WORK ZONE



PATRIOT 50 CAN HANDLER SAFE WORK ZONE

